# **Charleston School District No. 9**

Franklin County, Arkansas

# Regulatory Basis Financial Statements And Other Reports

June 30, 2018



LEGISLATIVE JOINT AUDITING COMMITTEE

#### CHARLESTON SCHOOL DISTRICT NO. 9 FRANKLIN COUNTY, ARKANSAS TABLE OF CONTENTS JUNE 30, 2018

Independent Auditor's Report

Report on Internal Control Over Financial Reporting and on Compliance and Other Matters Based on an Audit of Financial Statements Performed in Accordance with *Government Auditing Standards* 

#### REGULATORY BASIS FINANCIAL STATEMENTS

	<u>Exhibit</u>
Balance Sheet – Regulatory Basis	А
Statement of Revenues, Expenditures, and Changes in Fund Balances – Governmental Funds - Regulatory Basis	В
Statement of Revenues, Expenditures, and Changes in Fund Balances – Budget and Actual – General and Special Revenue Funds – Regulatory Basis Notes to Financial Statements	С

#### SCHEDULES

Schedule

Schedule of Capital Assets (Unaudited)1Schedule of Selected Information for the Last Five Years – Regulatory Basis (Unaudited)2

Sen. Jason Rapert Senate Chair Sen. Eddie Cheatham Senate Vice Chair





Rep. Richard Womack House Chair Rep. DeAnn Vaught House Vice Chair

Roger A. Norman, JD, CPA, CFE, CFF Legislative Auditor

# LEGISLATIVE JOINT AUDITING COMMITTEE ARKANSAS LEGISLATIVE AUDIT

#### INDEPENDENT AUDITOR'S REPORT

Charleston School District No. 9 and School Board Members Legislative Joint Auditing Committee

#### **Report on the Financial Statements**

We have audited the accompanying financial statements of each major governmental fund and the aggregate remaining fund information of the Charleston School District No. 9 (the "District"), as of and for the year ended June 30, 2018, and the related notes to the financial statements, which collectively comprise the District's regulatory basis financial statements as listed in the table of contents.

#### Management's Responsibility for the Financial Statements

Management is responsible for the preparation and fair presentation of these financial statements in accordance with the financial reporting provisions of Ark. Code Ann. § 10-4-413(c) as provided in Act 2201 of 2005, as described in Note 1, to meet the requirements of the State of Arkansas. This includes determining that the regulatory basis of accounting is an acceptable basis for the preparation of the financial statements in the circumstances. Management is also responsible for the design, implementation and maintenance of internal control relevant to the preparation and fair presentation of financial statements that are free from material misstatement, whether due to fraud or error.

#### Auditor's Responsibility

Our responsibility is to express opinions on these financial statements based on our audit. We conducted our audit in accordance with auditing standards generally accepted in the United States of America and the standards applicable to financial audits contained in *Government Auditing Standards*, issued by the Comptroller General of the United States. Those standards require that we plan and perform the audit to obtain reasonable assurance about whether the financial statements are free from material misstatement.

An audit involves performing procedures to obtain audit evidence about the amounts and disclosures in the financial statements. The procedures selected depend on the auditor's judgment, including the assessment of the risks of material misstatement of the financial statements, whether due to fraud or error. In making those risk assessments, the auditor considers internal control relevant to the District's preparation and fair presentation of the financial statements in order to design audit procedures that are appropriate in the circumstances, but not for the purpose of expressing an opinion on the effectiveness of the District's internal control control. Accordingly, we express no such opinion. An audit also includes evaluating the appropriateness of accounting policies used and the reasonableness of significant accounting estimates made by management, as well as evaluating the overall presentation of the financial statements.

We believe that the audit evidence we have obtained is sufficient and appropriate to provide a basis for our audit opinions.

#### Basis for Adverse Opinion on U.S. Generally Accepted Accounting Principles

As described in Note 1 to the financial statements, to meet the financial reporting requirements of the State of Arkansas, the financial statements are prepared by the District on the basis of the financial reporting provisions of Ark. Code Ann. § 10-4-413(c) as provided in Act 2201 of 2005, which is a basis of accounting other than accounting principles generally accepted in the United States of America.

The effects on the financial statements of the variances between the regulatory basis of accounting described in Note 1 and accounting principles generally accepted in the United States of America, although not reasonably determinable, are presumed to be material.

#### Adverse Opinion on U.S. Generally Accepted Accounting Principles

In our opinion, because of the significance of the matter discussed in the Basis for Adverse Opinion on U.S. Generally Accepted Accounting Principles paragraphs, the financial statements referred to above do not present fairly, in accordance with accounting principles generally accepted in the United States of America, the financial position of the District as of June 30, 2018, or the changes in financial position for the year then ended.

#### Unmodified Opinions on Regulatory Basis of Accounting

In our opinion, the financial statements referred to above present fairly, in all material respects, the respective regulatory basis financial position of each major governmental fund and the aggregate remaining fund information of the District as of June 30, 2018, and the respective regulatory basis changes in financial position thereof and the respective regulatory basis budgetary comparison for the general and special revenue funds for the year then ended in accordance with the financial reporting provisions of Ark. Code Ann. § 10-4-413(c) as provided in Act 2201 of 2005 described in Note 1.

#### Other Matters

#### Other Information

Our audit was conducted for the purpose of forming opinions on the financial statements that collectively comprise the District's regulatory basis financial statements. The Schedule of Capital Assets and the Schedule of Selected Information for the Last Five Years – Regulatory Basis are presented for the purpose of additional analysis and are not a required part of the regulatory basis financial statements.

The Schedule of Capital Assets and the Schedule of Selected Information for the Last Five Years – Regulatory Basis have not been subjected to the auditing procedures applied in the audit of the regulatory basis financial statements, and accordingly, we do not express an opinion or provide any assurance on them.

#### Other Reporting Required by Government Auditing Standards

In accordance with *Government Auditing Standards*, we have also issued our report dated April 4, 2019 on our consideration of the District's internal control over financial reporting and on our tests of its compliance with certain provisions of laws, regulations, contracts, and grant agreements and other matters. The purpose of that report is solely to describe that scope or our testing of internal control over financial reporting and compliance and the results of that testing, and not to provide an opinion on the effectiveness of the District's internal control over financial reporting or on compliance. That report is an integral part of an audit performed in accordance with *Government Auditing Standards* in considering the District's internal control over financial reporting and compliance.

ARKANSAS LEGISLATIVE AUDIT

ozuknorman

Roger A. Norman, JD, CPA, CFE, CFF Legislative Auditor

Little Rock, Arkansas April 4, 2019 EDSD12418



Sen. Jason Rapert Senate Chair Sen. Eddie Cheatham Senate Vice Chair



Rep. Richard Womack House Chair Rep. DeAnn Vaught House Vice Chair

Roger A. Norman, JD, CPA, CFE, CFF Legislative Auditor

# LEGISLATIVE JOINT AUDITING COMMITTEE ARKANSAS LEGISLATIVE AUDIT

REPORT ON INTERNAL CONTROL OVER FINANCIAL REPORTING AND ON COMPLIANCE AND OTHER MATTERS BASED ON AN AUDIT OF FINANCIAL STATEMENTS PERFORMED IN ACCORDANCE WITH GOVERNMENT AUDITING STANDARDS

#### INDEPENDENT AUDITOR'S REPORT

Charleston School District No. 9 and School Board Members Legislative Joint Auditing Committee

We have audited, in accordance with the auditing standards generally accepted in the United States of America and the standards applicable to financial audits contained in *Government Auditing Standards* issued by the Comptroller General of the United States, the financial statements of each major governmental fund and the aggregate remaining fund information of the Charleston School District No. 9 (the "District"), as of and for the year ended June 30, 2018, and the related notes to financial statements, which collectively comprise the District's regulatory basis financial statements, and have issued our report thereon dated April 4, 2019. We have issued an adverse opinion because the District prepared the financial statements on the basis of the financial reporting provisions of Arkansas Code, which is a basis of accounting other than accounting principles generally accepted in the United States of America. The effects on the financial statements of the variances between the regulatory basis of accounting and accounting principles generally accepted in the United States of America, although not reasonably determinable, are presumed to be material. However, the financial statements present fairly, in all material respects, the respective regulatory basis financial position of each major governmental fund and the aggregate remaining fund information of the District as of June 30, 2018, and the respective regulatory basis changes in financial position thereof and the respective regulatory basis budgetary comparison for the general and special revenue funds for the year then ended, on the basis of accounting described in Note 1.

#### **Internal Control Over Financial Reporting**

In planning and performing our audit of the regulatory basis financial statements, we considered the District's internal control over financial reporting (internal control) to determine the audit procedures that are appropriate in the circumstances for the purpose of expressing our opinions on the regulatory basis financial statements, but not for the purpose of expressing an opinion on the effectiveness of the District's internal control. Accordingly, we do not express an opinion on the effectiveness of the District's internal control.

A *deficiency in internal control* exists when the design or operation of a control does not allow management or employees, in the normal course of performing their assigned functions, to prevent, or detect and correct, misstatements on a timely basis. A *material weakness* is a deficiency, or a combination of deficiencies, in internal control such that there is a reasonable possibility that a material misstatement of the District's financial statements will not be prevented, or detected and corrected, on a timely basis. A *significant deficiency* is a deficiency, or a combination of deficiencies, in internal control that is less severe than a material weakness, yet important enough to merit attention by those charged with governance.

Our consideration of internal control was for the limited purpose described in the first paragraph of this section and was not designed to identify all deficiencies in internal control that might be material weaknesses or significant deficiencies and therefore, material weaknesses or significant deficiencies may exist that have not been identified. We did identify a certain deficiency in internal control, described below in the Audit Findings section of this report, that we consider to be a material weakness.

# **Compliance and Other Matters**

As part of obtaining reasonable assurance about whether the District's regulatory basis financial statements are free from material misstatement, we performed tests of its compliance with certain provisions of the state constitution, state laws and regulations, contracts, and grant agreements, noncompliance with which could have a direct and material effect on the determination of financial statement amounts. However, providing an opinion on compliance with those provisions was not an objective of our audit, and accordingly, we do not express such an opinion. The results of our tests disclosed no instances of noncompliance or other matters that are required to be reported under *Government Auditing Standards*.

#### AUDIT FINDINGS

#### Material Weakness

Internal control is a process consisting of five interrelated components – *control environment, risk assessment, information and communication, control activities,* and *monitoring.* Management is responsible for adopting sound accounting policies and for establishing and maintaining internal control that will, among other things, initiate, authorize, record, process, and report transactions (as well as events and conditions) consistent with management's assertions embodied in the financial statements.

Deficiencies in the internal control component of control activities adversely affected the District's ability to initiate, authorize, record, process, and report financial data in accordance with the regulatory basis of accounting such that there was a reasonable possibility that a material misstatement of the District's financial statements would not be prevented, or detected and corrected on a timely basis. The District, because of cost/benefit implications, has not segregated financial accounting duties among appropriate employees to provide reasonable assurance about the achievement of the entity's objectives with regard to reliability of financial reporting. Specifically, the District Treasurer was responsible for receiving and depositing monies collected, preparation of payroll checks, changes to the payroll amounts, and maintenance of accounting records, with minimal compensating controls.

The District's ability to initiate, authorize, record, process, and report transactions consistent with management's assertions embodied in the financial statements, as well as the ability to safeguard District assets, was adversely affected by the identified weaknesses in the aforementioned internal control component. District management should adopt sound accounting policies and establish and maintain internal control that will initiate, authorize, record, process, and report transactions consistent with management's assertions embodied in the financial statements and that will safeguard District assets.

Management Response: We concur with the recommendation and will implement corrective procedures to the extent possible.

#### **District's Response to Findings**

The District's response to the finding identified in our audit is described previously. The District's response was not subjected to the auditing procedures applied in the audit of the regulatory basis financial statements and, accordingly, we express no opinion on it.

#### **Purpose of this Report**

The purpose of this report is solely to describe the scope of our testing of internal control and compliance and the results of that testing, and not to provide an opinion on the effectiveness of the District's internal control or on compliance. This report is an integral part of an audit performed in accordance with *Governmental Auditing Standards* in considering the District's internal control and compliance. Accordingly, this communication is not suitable for any other purpose.

ARKANSAS LEGISLATIVE AUDIT

famy W. Aunter

Larry W. Hunter, CPA, CFE Deputy Legislative Auditor

Little Rock, Arkansas April 4, 2019

Exhibit A

# CHARLESTON SCHOOL DISTRICT NO. 9 FRANKLIN COUNTY, ARKANSAS BALANCE SHEET - REGULATORY BASIS JUNE 30, 2018

		Ma	ajor					
			Special			Other		iduciary
	_	General	I	Revenue		Aggregate	Fund Types	
ASSETS								
Cash	\$	1,515,271	\$	99,840	\$	1,443,275	\$	53,130
Accounts receivable		16		83,851				20
TOTAL ASSETS	\$	1,515,287	\$	183,691	\$	1,443,275	\$	53,150
LIABILITIES AND FUND BALANCES								
Liabilities:								
Accounts payable	\$	17,383	\$	208			\$	1,175
Due student groups								51,975
Total Liabilities		17,383		208				53,150
Fund Balances:								
Restricted		44,583		183,483	\$	232,187		
Assigned		48,145				1,211,088		
Unassigned	_	1,405,176			_			
Total Fund Balances		1,497,904		183,483		1,443,275		
TOTAL LIABILITIES AND								
FUND BALANCES	\$	1,515,287	\$	183,691	\$	1,443,275	\$	53,150

The accompanying notes are an integral part of these financial statements.

#### CHARLESTON SCHOOL DISTRICT NO. 9 FRANKLIN COUNTY, ARKANSAS STATEMENT OF REVENUES, EXPENDITURES, AND CHANGES IN FUND BALANCES -GOVERNMENTAL FUNDS - REGULATORY BASIS FOR THE YEAR ENDED JUNE 30, 2018

		Ma				
				Special		Other
		General		Revenue		Aggregate
REVENUES						
Property taxes (including property tax relief trust distribution)	\$	2,111,846				
State assistance		5,240,374	\$	2,713	\$	85,295
Federal assistance		6,929		890,362		
Activity revenues		59,657				
Meal sales				75,603		
Investment income		10,954				
Other revenues		30,439		13,115		33,969
TOTAL REVENUES		7,460,199		981,793		119,264
EXPENDITURES						
Regular programs		3,565,746		137,633		
Special education		234,344		140,306		
Career education programs		248,989				
Compensatory education programs		45,755		184,031		
Other instructional programs		107,177		,		
Student support services		437,419		41,009		
Instructional staff support services		329,289		33,980		
General administration support services		190,143		30,349		
School administration support services		441,777		,		
Central services support services		108,029		1,934		
Operation and maintenance of plant services		771,273		22,224		
Student transportation services		265,869		; :		
Other support services		19,130				
Food services operations		,		400,869		
Facilities acquisition and construction services		144,749		3,797		33,079
Activity expenditures		60,479		0,101		00,010
Debt Service:		00,110				
Principal retirement						220,000
Interest and fiscal charges						252,619
TOTAL EXPENDITURES		6,970,168		996,132		505,698
EXCESS OF REVENUES OVER (UNDER) EXPENDITURES		490,031		(14,339)		(386,434)
OTHER FINANCING SOURCES (USES)						
Transfers in						533,827
Transfers out		(533,827)				
Refund to grantor				(5,388)		
TOTAL OTHER FINANCING SOURCES (USES)		(533,827)		(5,388)		533,827
EXCESS OF REVENUES AND OTHER						
SOURCES OVER (UNDER) EXPENDITURES						
AND OTHER USES		(43,796)		(19,727)		147,393
FUND BALANCES - JULY 1		1,541,700		203,210		1,295,882
	٩		¢		¢	
FUND BALANCES - JUNE 30	φ	1,497,904	Φ	183,483	\$	1,443,275

The accompanying notes are an integral part of these financial statements.

#### CHARLESTON SCHOOL DISTRICT NO. 9 FRANKLIN COUNTY, ARKANSAS STATEMENT OF REVENUES, EXPENDITURES, AND CHANGES IN FUND BALANCES -BUDGET AND ACTUAL - GENERAL AND SPECIAL REVENUE FUNDS - REGULATORY BASIS FOR THE YEAR ENDED JUNE 30, 2018

	General					Special Revenue				
	Budget	Variance Favorable Budget Actual (Unfavorable) Budget Actua			Actual	Variance Favorable (Unfavorable)				
REVENUES	<b>•</b> • • • • • • • •	•		•	(					
Property taxes (including property tax relief trust distribution)	\$ 2,153,543	\$	2,111,846	\$	(41,697)	<b>^</b>	•	0 = 10	•	(007)
State assistance	5,146,458		5,240,374		93,916	\$ 3,000	\$	2,713	\$	(287)
Federal assistance	6,000		6,929		929	891,239		890,362		(877)
Activity revenues	172,542		59,657		(112,885)			^^		(0.00-)
Meal sales					<i></i>	78,000		75,603		(2,397)
Investment income	12,000		10,954		(1,046)					
Other revenues	6,500		30,439		23,939			13,115		13,115
TOTAL REVENUES	7,497,043		7,460,199		(36,844)	972,239		981,793		9,554
EXPENDITURES										
Regular programs	3,561,950		3,565,746		(3,796)	144,249		137,633		6,616
Special education	235,134		234,344		790	162,591		140,306		22,285
Career education programs	241,948		248,989		(7,041)	- ,		- )		,
Compensatory education programs	50,498		45,755		4,743	193,075		184,031		9,044
Other instructional programs	109,927		107,177		2,750	,		,		,
Student support services	449,001		437,419		11,582	54,398		41,009		13,389
Instructional staff support services	334,222		329,289		4,933	35,355		33,980		1,375
General administration support services	194,843		190,143		4,700	30,480		30,349		131
School administration support services	436,887		441,777		(4,890)					
Central services support services	113,149		108,029		5,120	2,712		1,934		778
Operation and maintenance of plant services	703,035		771,273		(68,238)	29,797		22,224		7,573
Student transportation services	267,761		265,869		1,892					
Other support services	21,159		19,130		2,029					
Food services operations						377,030		400,869		(23,839)
Community services operations						2,000				2,000
Facilities acquisition and construction services	7,200		144,749		(137,549)	3,797		3,797		
Activity expenditures	181,718		60,479		121,239					
TOTAL EXPENDITURES	6,908,432		6,970,168		(61,736)	1,035,484		996,132		39,352

Exhibit C

#### CHARLESTON SCHOOL DISTRICT NO. 9 FRANKLIN COUNTY, ARKANSAS STATEMENT OF REVENUES, EXPENDITURES, AND CHANGES IN FUND BALANCES -BUDGET AND ACTUAL - GENERAL AND SPECIAL REVENUE FUNDS - REGULATORY BASIS FOR THE YEAR ENDED JUNE 30, 2018

		General						Special Revenue					
	Budget		Actual		Variance Favorable (Unfavorable)		Budget		Actual		F	/ariance avorable nfavorable)	
EXCESS OF REVENUES OVER (UNDER) EXPENDITURES	\$	588,611	\$	490,031	\$	(98,580)	\$	(63,245)	\$	(14,339)	\$	48,906	
OTHER FINANCING SOURCES (USES) Transfers in Transfers out Refund to grantor		9,921,581 (10,374,701)		(533,827)		(9,921,581) 9,840,874		10,000 (10,000)		(5,388)		(10,000) 10,000 (5,388)	
TOTAL OTHER FINANCING SOURCES (USES)		(453,120)		(533,827)		(80,707)		0		(5,388)		(5,388)	
EXCESS OF REVENUES AND OTHER SOURCES OVER (UNDER) EXPENDITURES AND OTHER USES		135,491		(43,796)		(179,287)		(63,245)		(19,727)		43,518	
FUND BALANCES - JULY 1		1,610,759		1,541,700		(69,059)		187,193		203,210		16,017	
FUND BALANCES - JUNE 30	\$	1,746,250	\$	1,497,904	\$	(248,346)	\$	123,948	\$	183,483	\$	59,535	

The accompanying notes are an integral part of these financial statements.

Exhibit C

#### 1: SUMMARY OF SIGNIFICANT ACCOUNTING POLICIES

#### A. Reporting Entity

The Board of Education, a five member group, is the level of government, which has responsibilities over all activities related to public elementary and secondary school education within the jurisdiction of the Charleston School District (District). There are no component units.

B. Description of Funds

Major governmental funds (per the regulatory basis of accounting) are defined as General and Special Revenue.

<u>General Fund</u> - The General Fund is used to account for and report all financial resources not accounted for and reported in another fund.

<u>Special Revenue Fund</u> - The Special Revenue Fund is used to account for and report the proceeds of specific revenue sources that are restricted or committed to expenditure for specified purposes other than debt service or capital projects. The Special Revenue Fund includes federal revenues and related expenditures, restricted for specific educational programs or projects, including the District's food services operations. The Special Revenue Fund also includes required matching for those federal programs, program income required to be used to further the objectives of those programs, and transfers from the general fund to supplement such programs.

Other governmental funds, presented in the aggregate, consist of the following:

<u>Capital Projects Fund</u> – The Capital Projects Fund is used to account for and report financial resources that are restricted, committed, or assigned to expenditure for capital outlays including the acquisition or construction of capital facilities and other capital assets. The Capital Projects Fund excludes those types of capital-related outflows financed by proprietary funds or for assets that will be held in trust for individuals, private organizations, or other governments.

<u>Debt Service Fund</u> – The Debt Service Fund is used to account for and report financial resources that are restricted, committed, or assigned to expenditure for principal and interest.

Fiduciary Fund types include the following:

<u>Agency Funds</u> – Agency Funds are used to report resources held by the reporting government in a purely custodial capacity (assets equal liabilities).

C. Measurement Focus and Basis of Accounting

The financial statements are prepared in accordance with a regulatory basis of accounting (RBA). This basis of accounting is prescribed by Ark. Code Ann. § 10-4-413(c), as provided in Act 2201 of 2005, and requires that financial statements be presented on a fund basis with, as a minimum, the general fund and special revenue fund presented separately and all other funds included in the audit presented in the aggregate. The law also stipulates that the financial statements consist of a balance sheet; a statement of revenues, expenditures, and changes in fund balances; a comparison of the final adopted budget to the actual expenditures for the general fund and special revenue funds of the entity; notes to financial statements; and a supplemental schedule of capital assets, including land, buildings, and equipment. The law further stipulates that the State Board of Education shall promulgate the rules necessary to administer the regulatory basis of presentation.

#### 1: SUMMARY OF SIGNIFICANT ACCOUNTING POLICIES (Continued)

#### C. Measurement Focus and Basis of Accounting (Continued)

The RBA is not in accordance with generally accepted accounting principles (GAAP). GAAP require that basic financial statements present government-wide financial statements. Additionally, GAAP require the following major concepts: Management's Discussion and Analysis, accrual basis of accounting for government-wide financial statements, including depreciation expense, modified accrual basis of accounting for fund financial statements, separate financial statements for fiduciary fund types, separate identification of special and extraordinary items, inclusion of capital assets and debt in the financial statements, inclusion of the net pension liability in the financial statements, specific procedures for the identification of major governmental funds, and applicable note disclosures. The RBA does not require government-wide financial statements or the previously identified concepts.

The accompanying financial statements are presented on a fund basis. A fund is defined as a fiscal and accounting entity with a self-balancing set of accounts, which are segregated for purposes of recording specific activities or attaining certain objectives. Revenues are reported by major sources and expenditures are reported by major function. Other transactions, which are not reported as revenues or expenditures, are reported as other financing sources and uses. Transactions related to the recording of installment contracts and capital leases are reported as other financing sources. Changes in private-purpose trust funds will be reflected in the notes to financial statements.

D. Revenue Recognition Policies

Revenues are recognized when they become susceptible to accrual in accordance with the RBA, except for property taxes (see Note 1 F below).

E. Capital Assets

Information on capital assets and related depreciation is reported at Schedule 1. Capital assets are capitalized at historical cost or estimated historical cost, if actual data is not available. Capital assets purchased are recorded as expenditures in the applicable fund at the time of purchase. Donated capital assets are reported at acquisition value when received. The District maintains a threshold level of \$1,000 for capitalizing equipment. Library holdings are not capitalized.

No salvage value is taken into consideration for depreciation purposes. All capital assets, other than land and construction in progress, are depreciated using the straight-line method over the following useful lives:

Asset Class	Estimated Useful Life in Years						
Improvements/infrastructure	20						
Buildings	50						
Equipment	5-20						

#### F. Property Taxes

Property taxes are levied (tax rates are established) in November of each year based on property assessment (real and personal) that occurred within a specific period of time beginning January 1 of the same year. Property taxes are collectible beginning the first business day of March of the year following the levy date and are considered delinquent after October 15 of the same calendar year.

#### 1: SUMMARY OF SIGNIFICANT ACCOUNTING POLICIES (Continued)

#### F. Property Taxes (Continued)

Ark. Code Ann. § 6-20-401 allows, but does not mandate, the District to accrue the difference between the amount of 2017 calendar year taxes collected by June 30, 2018 and 12 percent of the proceeds of the local taxes that are not pledged to secure bonded indebtedness. The District elected not to accrue property taxes or the option to accrue property taxes was not applicable because the amount of property taxes collected by June 30, 2018 equaled or exceeded the 12 percent calculation.

Amendment no. 74 to the Arkansas Constitution established a uniform minimum property tax millage rate of 25 mills for maintenance and operation of public schools. Ark. Code Ann. § 26-80-101 provides the uniform rate of tax (URT) shall be assessed and collected in the same manner as other school property taxes, but the net revenues from the URT shall be remitted to the State Treasurer and distributed by the State to the county treasurer of each county for distribution to the school districts in that county. For reporting purposes, URT revenues are considered property taxes.

- G. Fund Balance Classifications
  - 1. Restricted fund balance represents amounts that are restricted to specific purposes when constraints placed on the use of resources are either (a) externally imposed by creditors (such as through bond covenants), grantors, contributors, or laws or regulations of other governments; or (b) imposed by law through constitutional provisions or enabling legislation.
  - 2. Assigned fund balance represents amounts that are constrained by the District's *intent* to be used for specific purposes, but are neither restricted nor committed.
  - 3. Unassigned fund balance represents amounts that have not been assigned to other funds and that has not been restricted, committed, or assigned to specific purposes within the general fund. This classification can also include negative amounts in other governmental funds, if expenditures incurred for specific purposes exceeded the amounts restricted, committed, or assigned to those purposes.
- H. Budget and Budgetary Accounting

The District is required by state law to prepare an annual budget. The annual budget is prepared on a fiscal year basis. The District does not prepare and submit amended budgets during the fiscal year. The State Department of Education's regulations allow for the cash basis or the modified accrual basis. However, the majority of the school districts employ the cash basis method.

The District budgets intra-fund transfers. Significant variances may result in the comparison of transfers at the Statement of Revenues, Expenditures, and Changes in Fund Balances – Budget and Actual – General and Special Revenue Funds – Regulatory Basis because only interfund transfers are reported at the Statement of Revenues, Expenditures, and Changes in Fund Balances – Governmental Funds – Regulatory Basis. Additionally, the District routinely budgets restricted federal programs as part of the special revenue fund. Significant variances may result in the budgetary comparison of the revenues and expenditures of the special revenue fund because of the reclassification of those federal programs primarily utilized for capital projects to the other aggregate funds for reporting purposes.

Budgetary perspective differences are not considered to be significant, because the structure of the information utilized in preparing the budget and the applicable fund financial statements is essentially the same.

#### I. Stabilization Arrangements

The District's Board of Education has not formally set aside amounts for use in emergency situations or when revenue shortages or budgetary imbalances arise.

# 1: SUMMARY OF SIGNIFICANT ACCOUNTING POLICIES (Continued)

#### J. Minimum Fund Balance Policies

The District's Board of Education has not formally adopted a minimum fund balance policy.

K. Fund Balance Classification Policies and Procedures

The Superintendent, in conjunction with other management and accounting personnel, is authorized to assign amounts to a specific purpose. The District's Board of Education has not adopted a formal policy addressing this authorization.

The District's revenues, expenditures, and fund balances are tracked in the accounting system by numerous sources of funds. The fund balances of these sources of funds are combined to derive the District's total fund balances by fund. It is uncommon for an individual source of funds to contain restricted and unrestricted (committed, assigned, or unassigned) funds. The District does not have a policy addressing whether it considers restricted and unrestricted amounts to have been spent when expenditures are incurred for purposes for which both restricted and unrestricted amounts are available. District personnel decide which resources (source of funds) to use at the time expenditures are incurred. For classification of fund balance amounts, restricted resources to use within the unrestricted fund balances when committed, assigned, or unassigned fund balances are available. When expenditures are incurred for purposes for which amounts in any of the unrestricted fund balance classifications could be used, committed amounts are reduced first, followed by assigned amounts, and then unassigned amounts.

L. Encumbrances

The District does not utilize encumbrance accounting.

# 2: CASH DEPOSITS WITH FINANCIAL INSTITUTIONS

Cash deposits are carried at cost (carrying value). A comparison of the bank balance and carrying value is as follows:

	Carrying Amount			Bank Balance
Insured (FDIC)	\$	250,000	g	\$ 250,000
Collateralized:				
Collateral held by the District's agent, pledging bank or pledging bank's trust department or				
agent in the District's name		2,861,516		3,012,942
Total Deposits	\$	3,111,516		\$ 3,262,942

# 3: ACCOUNTS RECEIVABLE

Accounts receivable at June 30, 2018 were comprised of the following:

	G	overnme	Funds				
		Ma	Fiduciary				
			F	und			
Description	Ge	neral	R	evenue	Types		
Federal assistance Activity fund accounts Other	\$	16	\$	81,901 1,950	\$	20	
Totals	\$	16	\$	83,851	\$	20	

# 4: COMMITMENTS

The District was contractually obligated for the following at June 30, 2018:

Long-term Debt Issued and Outstanding

The District is presently paying on the following long-term debt:

				Amount		Debt	Μ	laturities	
Date	Date of Final	Rate of		Authorized	O	outstanding		То	
of Issue	Maturity	Interest	а	and Issued		and Issued June 30, 2018		Jun	e 30, 2018
	· .								
11/1/15	6/1/45	1 - 3.625%	\$	9,175,000	\$	8,625,000	\$	550,000	

Changes in Long-term Debt

	Balance July 1, 2017	Issued	Retired	Balance June 30, 2018	
Bonds payable	\$ 8,845,000	\$ 0	\$ 220,000	\$ 8,625,000	

# 4: COMMITMENTS (Continued)

#### Future Principal and Interest Payments

Year Ended				
June 30,	 Principal		Interest	 Total
2019	\$ 220,000	\$	249,713	\$ 469,713
2020	225,000		246,413	471,413
2021	230,000		243,038	473,038
2022	235,000		239,588	474,588
2023	240,000		236,062	476,062
2024-2028	1,275,000		1,113,475	2,388,475
2029-2033	1,455,000		950,856	2,405,856
2034-2038	1,720,000		714,081	2,434,081
2039-2043	2,075,000		398,094	2,473,094
2044-2045	 950,000		52,020	 1,002,020
Totals	\$ 8,625,000	\$	4,443,340	\$ 13,068,340

# Security for Debt Payments

Ark. Code Ann. § 6-20-1204 specifies procedures to be followed if a school district is delinquent in a payment to the paying agent for bonded debt. As additional security, any delinquent payment for bonded debt will be satisfied by the Arkansas Department of Education (ADE). Depending on the date of the bond issue, ADE will recover the full amount of any delinquency payment through the withholding of a school district's state funding or a direct payment from the school district. There were no delinquent bond payments incurred by the District during the audit period.

# 5: ACCOUNTS PAYABLE

Accounts payable at June 30, 2018 were comprised of the following:

		Governme	unds				
		Μ		Fi	duciary		
			I	Fund			
Description	G	eneral	F	Revenue	Types		
Vendor payables	\$	17,383	\$	208	\$	1,175	

### 6: INTERFUND TRANSFERS

The District transferred \$533,827 from the general fund to the other aggregate funds for debt related payments of \$387,324 and future capital projects of \$146,503.

#### 7: RETIREMENT PLAN

Arkansas Teacher Retirement System

#### Plan Description

The District contributes to the Arkansas Teacher Retirement System (ATRS), a cost-sharing multiple-employer defined benefit pension plan that covers employees of schools and education-related agencies, except certain non-teaching school employees. ATRS, administered by a Board of Trustees, provides retirement and disability benefits, annual cost-of-living adjustments, and death benefits to plan members and beneficiaries. Benefit provisions are established by State law and can be amended only by the Arkansas General Assembly. The Arkansas Teacher Retirement System issues a publicly available financial report that includes financial statements and required supplementary information for ATRS. That report may be obtained by writing to Arkansas Teacher Retirement System, 1400 West Third Street, Little Rock, Arkansas 72201, by calling 1-800-666-2877, or by visiting the ATRS website at <u>www.artrs.gov</u>.

#### Funding Policy

ATRS has contributory and noncontributory plans. Contributory members are required by State law to contribute 6% of their salaries. Each participating employer is required by State law to contribute at a rate determined by the Board of Trustees, based on the annual actuarial valuation. The current employer rate is 14% of covered salaries. The District's contributions to ATRS for the year ended June 30, 2018 were \$694,642, equal to the required contributions.

#### Net Pension Liability

The Arkansas Department of Education has stipulated that, under the regulatory basis of accounting, the requirements of Governmental Accounting Standards Board Statement no. 68 would be limited to disclosure of the District's proportionate share of the collective net pension liability. The District's proportionate share of the collective net pension liability at June 30, 2017 (actuarial valuation date and measurement date) was \$6,910,840.

#### 8: PLEDGED REVENUES

The District has pledged a portion of its property taxes to retire bonds of \$9,175,000 issued on November 1, 2015. The bonds were issued for various capital projects. Total principal and interest remaining on the bonds is \$13,068,340, payable through June 1, 2045. Principal and interest paid for the current year and total property taxes pledged for debt service were \$471,913 and \$703,949, respectively. The percentage of property taxes pledged for the current year for principal and interest payments was 67.04 percent.

#### 9: RISK MANAGEMENT

The District is exposed to various risks of loss related to torts; theft of, damage to, and destruction of assets; errors and omissions; injuries to employees; and natural disasters.

The Districts carries commercial insurance for board liability and student accidents.

The District participates in the Arkansas School Boards Association – Workers' Compensation Trust (the Trust), a selfinsurance trust voluntarily established on July 1, 1994 pursuant to state law. The Trust is responsible for obtaining and administering workers' compensation insurance coverage for its members, as well as obtaining reinsurance coverage for those claims that exceed the standard policy limits. In its administrative capacity, the Trust is responsible for monitoring, negotiating and settling claims that have been filed on behalf of and against member districts. The District contributes annually to this program.

#### 9: RISK MANAGEMENT (Continued)

Additionally, the District participates in the Arkansas School Boards Association – Risk Management Program (the Association), a self-insurance program voluntarily established on February 1, 1984 pursuant to state law. The Association is responsible for obtaining and administering insurance coverage for property and vehicles for its members, as well as obtaining reinsurance coverage for those claims that exceed the standard policy limits. In its administrative capacity, the Association is responsible for monitoring, negotiating, and settling claims that have been filed against member districts. The District pays an annual premium for its coverage of buildings, contents, and vehicles.

The District participates in the Arkansas Fidelity Bond Trust Fund administered by the Governmental Bonding Board. This program provides coverage for actual losses sustained by its members through fraudulent or dishonest acts committed by officials or employees. Each loss is limited to \$300,000 with a \$2,500 deductible. Premiums for coverage are paid by the Chief Fiscal Officer of the State of Arkansas from funds withheld from the Public School Fund.

Settled claims have not exceeded coverage in any of the past three fiscal years. There were no significant reductions in insurance coverage from the prior year in the major categories of risk.

#### 10: ON-BEHALF PAYMENTS

The allocation of the health insurance premiums paid by the Arkansas Department of Education to the Employee Benefits Division, on-behalf of the District's employees, totaled \$141,990 for the year ended June 30, 2018.

#### 11: DETAILS OF GOVERNMENTAL FUND BALANCE CLASSIFICATIONS DISPLAYED IN THE AGGREGATE

Governmental Funds								
	Ma							
		5	Special	Other				
G	eneral	R	evenue	Aggregate				
\$	5,596							
	13,528							
	3,264							
				\$ 232,187				
		\$	38,212					
			45,240					
	3,746							
			100,030					
	18,449		1					
	44,583		183,483	232,187				
				1,211,088				
	48,145							
	48,145			1,211,088				
1	105 176							
,	403,170							
\$1,4	497,904	\$	183,483	\$1,443,275				
	\$	Ma General \$ 5,596 13,528 3,264 3,746 18,449 44,583 48,145	Major   General R   \$ 5,596 13,528   13,528 3,264   \$ 3,746 \$   18,449 44,583   48,145 48,145   1,405,176 1,405,176	Major Special   General Revenue   \$ 5,596 13,528   13,528 3,264   \$ 38,212 45,240   3,746 100,030   18,449 1   44,583 183,483   48,145 1,405,176				

# 12: SUBSEQUENT EVENT

On February 1, 2019, the District issued construction bonds in the amount of \$995,000 to provide financing for the construction of an activity center.

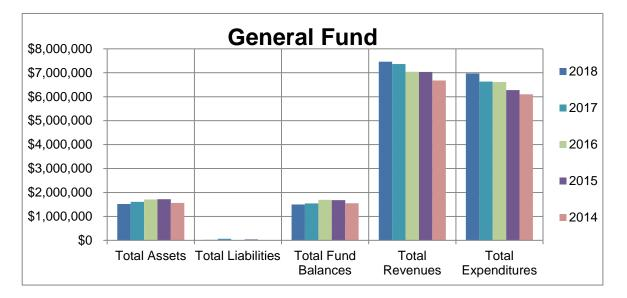
# CHARLESTON SCHOOL DISTRICT NO. 9 FRANKLIN COUNTY, ARKANSAS SCHEDULE OF CAPITAL ASSETS FOR THE YEAR ENDED JUNE 30, 2018 (Unaudited)

	Balance June 30, 2018
Nondepreciable capital assets:	
Land	\$ 73,698
Construction in progress	28,403
Total nondepreciable capital assets	102,101
Depreciable capital assets:	
Buildings	17,119,143
Improvements/infrastructure	1,875,804
Equipment	1,854,796
Total depreciable capital assets	20,849,743
Less accumulated depreciation for:	
Buildings	4,502,210
Improvements/infrastructure	1,004,347
Equipment	1,270,946
Total accumulated depreciation	6,777,503
Total depreciable capital assets, net	14,072,240
Capital assets, net	\$ 14,174,341

# Schedule 2

# CHARLESTON SCHOOL DISTRICT NO. 9 FRANKLIN COUNTY, ARKANSAS SCHEDULE OF SELECTED INFORMATION FOR THE LAST FIVE YEARS - REGULATORY BASIS FOR THE YEAR ENDED JUNE 30, 2018 (Unaudited)

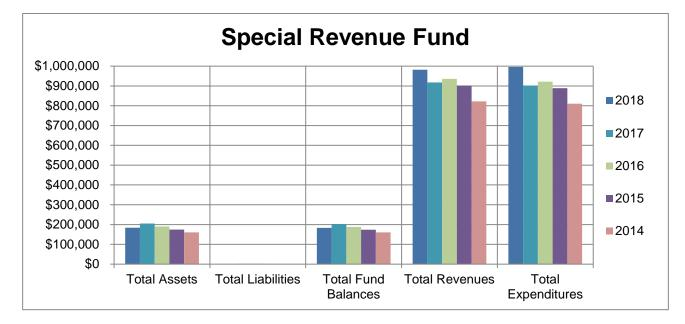
	Year Ended June 30,									
General Fund	2018		2017		2016		2015		2014	
Total Assets	\$	1,515,287	\$	1,608,225	\$	1,708,207	\$	1,715,608	\$	1,563,414
Total Liabilities		17,383		66,525		13,693		36,415		12,378
Total Fund Balances		1,497,904		1,541,700		1,694,514		1,679,193		1,551,036
Total Revenues		7,460,199		7,367,048		7,040,008		7,032,241		6,679,539
Total Expenditures		6,970,168		6,633,119		6,611,747		6,275,792		6,098,611
Total Other Financing Sources (Uses)		(533,827)		(886,743)		(412,940)		(628,292)		(562,954)



# Schedule 2

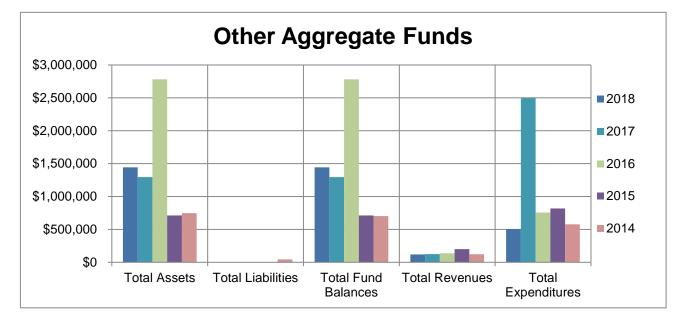
# CHARLESTON SCHOOL DISTRICT NO. 9 FRANKLIN COUNTY, ARKANSAS SCHEDULE OF SELECTED INFORMATION FOR THE LAST FIVE YEARS - REGULATORY BASIS FOR THE YEAR ENDED JUNE 30, 2018 (Unaudited)

	Year Ended June 30,									
Special Revenue Fund	2018		2017		2016		2015		2014	
Total Assets	\$	183,691	\$	204,810	\$	190,180	\$	174,338	\$	160,853
Total Liabilities		208		1,600		2,405		578		210
Total Fund Balances		183,483		203,210		187,775		173,760		160,643
Total Revenues		981,793		917,739		935,512		902,098		821,895
Total Expenditures		996,132		902,304		921,497		888,981		810,396
Total Other Financing Sources (Uses)		(5,388)								



# CHARLESTON SCHOOL DISTRICT NO. 9 FRANKLIN COUNTY, ARKANSAS SCHEDULE OF SELECTED INFORMATION FOR THE LAST FIVE YEARS - REGULATORY BASIS FOR THE YEAR ENDED JUNE 30, 2018 (Unaudited)

	Year Ended June 30,									
Other Aggregate Funds	2018		2017		2016		2015		2014	
Total Assets	\$	1,443,275	\$	1,295,882	\$	2,782,194	\$	712,997	\$	748,597
Total Liabilities										45,483
Total Fund Balances		1,443,275		1,295,882		2,782,194		712,997		703,114
Total Revenues		119,264		123,970		135,879		200,378		122,788
Total Expenditures		505,698		2,497,025		756,502		818,787		576,640
Total Other Financing Sources (Uses)		533,827		886,743		2,689,820		628,292		562,954



Schedule 2